

Automatic Crimp Tester ACT-1000N

- The start button provides smooth flow from Testing to Data saving including OK/NG judgment.
- Save the test conditions up to 26 patterns. The suitable setting is able to be recalled instantly.
- 2 test modes are available "BREAK mode" and "KEEP mode".
- It can partly measure the test in accordance with standards JISC2805 and UL 486A-486B.

Sample setting by One hand





Test start by One Button Push



After sample breaking or after loading setting force in setting time, automatically, the moving part is back to the first position.



- ♦ Approved Standard
- JIS C2805(2010)
- "Crimp-type terminal lugs for copper conductors"
- UL 486A-486B (2013)
- " Standard for Safety for Wire Connectors, 9.3.4 Pullout test"

OK/NG judgement



Result can be judged Pass or Fail according to the setting value.

Data saving in PC or in ACT-1000N





Store different test conditions along each test sample

Enable to store test conditions up to 26 patterns

Setting Conditions

- Sample name(Alphabet/Number up to 10 letters)
- Test mode (BREAK/KEEP)
- Test Speed
- Judgement Force(OK/NG standard force or Keep force)


イル 本納	残さ プリント					
문학	名前	+-F	:88	術能	917-	
A	SampleA	BREAK	100	130	1	-1
8	Sample8	KEEP	25	500	10	7
c	SampleC	DREAK	100	130	999	-1
0	SampleO	BREAK	100	130	1	╛
E	SampleE	BREAK	100	9363	1	
F	AWG 10	BREAK	50	1000	1	7
6	AVG26	KEEP	25	0303	1	-1
Н	AW024	KEEP	100	1000	1	7
:	A043.20	BREAK	10	9363	1	-1
J	AMG18	KEEP	100	25	10	T)
K	1.9sq	KEEP	50	130	10	7
L	1.4sq	KEEP	26	200	13	7
м	1.4cq	KEEP	25	130	13	7
N	NO NAME	BREAK	100	1303	10	-1
C	NO NAME	BREAK	100	0303	1	-1
P	NO NAME	BREAK	100	1303	1	7
C C	NO NAME	FEREAK	110	1303	1	٦.

It is possible to edit the conditions on PC by the included software

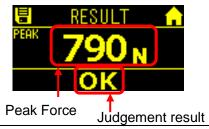
→The suitable setting can be recalled instantly even if the sample is a lot.

Selectable different test in 2 modes.

1. BREAK mode: Measure force at a crimp terminal breaking.



The display shows the peak force at the crimp terminal breaking and the judgment result.



2. KEEP mode: Test the tensile durability at setting force

The test in accordance with following standards are possible.


JIS C2805(2010) "Crimp-type terminal lugs for copper conductors." (Keep loading force for 10 sec or more at 25mm/min) UL 486A-486B(2013) "Standard for Safety for Wire Connectors, 9.3.4 Pullout test" (Keep loading force for 60 sec or more)

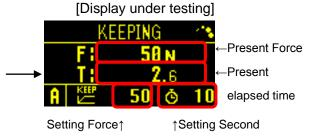


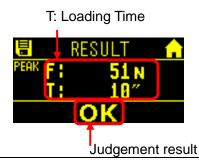
Set the test condition at

"Keep loading more than 50N for 10 sec when

pulling at 100mm/min".







F: Peak Force

User-friendly Structure

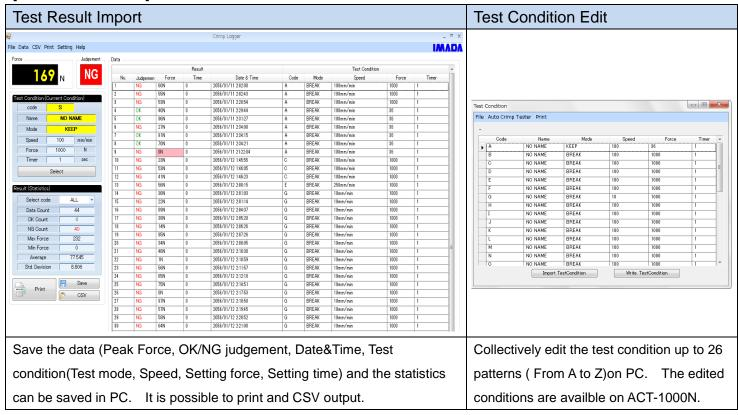
Discard broken terminals easily by removing the jig from the body.



Increase the gripping area and prevent the cover broken.



[Included Software]



[Specification]

[
Model	ACT-1000N	ACT-1000N-V300	
Capacity	1000N		
Resolution	1N		
Accuracy	+/-0.5% F.S +/-1digit		
Unit	N, kgf ,lbf (*1)		
Sampling rate	2000Hz		
Safe overload rating	Approx. 150% F.S.		
Overload warning	110% or less		
Measuring speed	10/25/50/100 mm/min (Choose from 4 steps)	25/50/100/300 mm/min (Choose from 4 step)	
Stroke	Approx.50mm		
Allewahle seconds discussion	Terminal side: 1~8mm (*2)		
Allowable sample diameter	Harness side: 1~8mm (*2)		
Allowable sample length	100mm or more		
Mode	BREAK/KEEP mode		
Number of registered test condition	26 patterns(A~Z)		
Output	USB/RS232C/pass or fail decision signal (OK/NG)		
Security lock			
Power supply	AC100~240V		
Weight	Approx.11kg		
Size	W400*D240*H150		
Operating environment	Temperature :0~40 degree Celsius Humidity:20~80%RH		
Approved standard	- IIS C2805/2010) "Crimp-type terminal lugs for copper conductors"		
Accessory	Software, USB cable, Power cord, Ir	•	
*1 This is the enseifications for Interne	stional model. Diagon note the evollable unit is a	different from Jananese demostic model and international and	

^{*1} This is the specifications for International model. Please note the available unit is different from Japanese domestic model and international one

^{*2} Please contact us when you need to measure smaller size samples. (TEL:+81-(0)532-33-3288)



[Related Product]

Jig for round terminals: ACT-T-01	Jig for rod terminals: ACT-T-02	Warning light(Custom-made order)
		The state of the s
Easily fix round terminals. The allowable	Grips a small terminal such as a rod	It clearly shows the test judgement result.
diameter is φ3/5/8 mm. The user can use the	terminal which has a same diameter as	
M4 screw hole for inserting a pin.	the wire.	
Dimension: Please refer the dimension	Dimension: Please refer the dimension	-

[Printer]

RS232C printer



Please prepare the printer if necessary. *IMADA RS232C cable CB-208 is available.

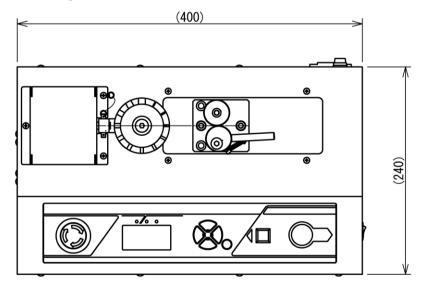
Direct print is possible by RS232C connecting for the test condition and the results. Operability comfirmed device: BL2-58 (Sanei Electric INC.)

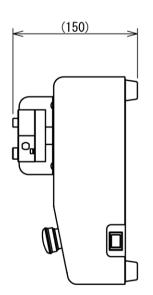
[Other examples of crimp test]

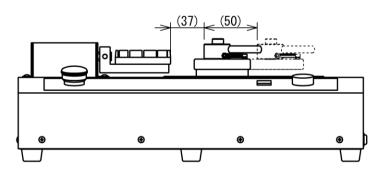
Simple test by manual tester	General use by vertical motorized test stand	Test for large diameter wire
Configuration	Configuration	Configuration
DS2-500N / LH-500N	ZTS-500N / MX2-500N /	ZTS-2500N / MX2-2500N /
	CB-518 / FW-12 / GP-30	CB-518 / CH-5000N / CW-5000N



[Dimension]



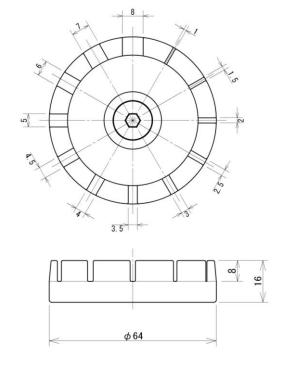




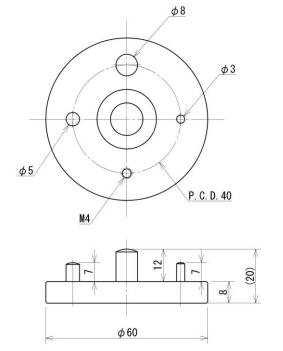
Trench dimensions of	1,1.5,2,2.5,3,3.5,4,4.5,5,6	
Wire Terminal Jig	,7,8 (mm)	
Allowable diameter of	1~8 (mm)	
wire clamp jig		

Please contact us when you need to measure smaller size sample. (TEL:+81-(0)532-33-3288)

Wire Terminal Jig (Included)

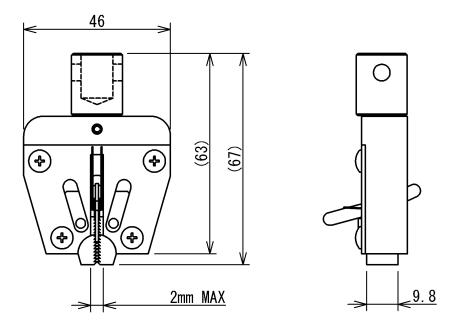


Wire Round Terminal Jig: ACT-T-01(Option)





Rod Terminal Jig: ACT-T-02(Option)



[Caution]

- The contents may be changed without previous notice.
- All of products are designed for measurement purpose only.
- Do not copy and use this content without authority.
- Please note that the capacity is dependent on the displayed unit. Please contact us for details.